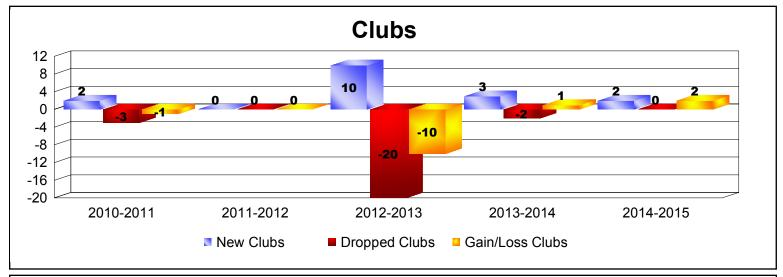
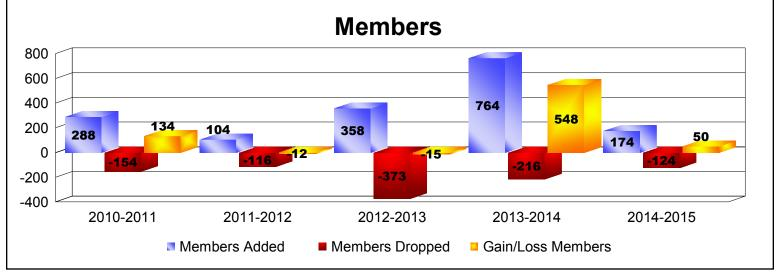
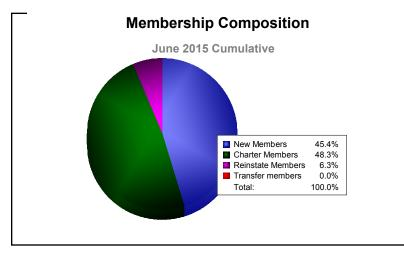
District 305 S2

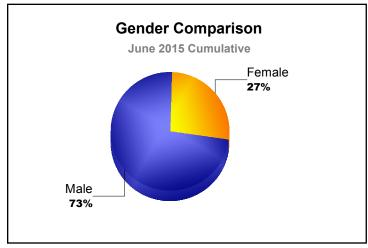
As of June 2015 Cumulative

Year	New Clubs	Dropped Clubs	Gain/ Loss Clubs	New Members	Charter Members	Reinstate Members	Transfer Members	Total Member Added	Total Members Dropped	Gain/ Loss Members
2010-2011	2	-3	-1	231	40	16	1	288	-154	134
2011-2012	0	0	0	102	0	0	2	104	-116	-12
2012-2013	10	-20	-10	109	213	32	4	358	-373	-15
2013-2014	3	-2	1	537	108	114	5	764	-216	548
2014-2015	2	0	2	79	84	11	0	174	-124	50
Average	3	-5	-2	212	89	35	2	338	-197	141









MBR0065 Page 1 of 1 7/23/2015 9:13:01AM